


A classic combination of performance and design.

Versatile and easy to install Monster Tiles have the specialized shock absorption athletes need. Whether taking advantage of the "bounce back" effect when lifting heavy loads, or lessening noise and vibration from the impact, Monster Tile is the workhorse for your facility.

Offered in a wide range of colors, Monster Tile gives you the ability to tailor your space and complement the aesthetics of your gym.


- 100% Recycled SBR Rubber
- FloorScore certified
- Easy Maintenance







02. Bright Red RMT-530



06. Earth Fragments RMT-513

PLATINUM SERIES













09. Rouge RMT-524




10. Salt and Pepper RMT-526

EARTHSAVER SERIES







11. Granite Grey RMT-4247

12. Storm Cloud RMT-952



15. Mice RMT-951



14. Graphite RMT-954

17. Sandstone RMT-956

16. Avalanche RMT-4244





Your Source for **Commercial Fitness Flooring** 1+(706) 602-4186 • www.langhornfci.com

Monster Tile Series



GOLD, PLATINUM, EARTHSAVER SERIES

SUGGESTED USES

Weight Rooms, Home Gyms, Fitness Centers, Health Clubs, Recreation Centers, Golf Shops and Golf Courses, Schools and Universities, Play Areas, Day Care Centers, Fire and Police Stations, Physical Therapy Centers, Ice skating facilities, ect.

Construction:	100% Recycled SBR Rubber + 9% selected of
	granules & polyurethane binder
Tile Size:	24" x 24" x 1"
Tile Weight:	18.0 lbs/tile
Standard Reducer Dimensions:	1' x 4' x 48'
Standard Reducer Weight:	4 lbs. per reducer
ADA Reducer Dimensions:	1′ x 12′ x 48′
ADA Reducer Weight:	14 lbs. per reducer
Density Top layer (ASTM D3676):	60-80 pcf (depends on surface color)
Shore A Hardness (ASTM D2240):	60 ± 5
Tear Strength (ASTM D2240):	70 pli min.
Elongation (ASTM D412):	> 150%
Tensile Strength (ASTM D412):	> 200psi
Resistance to Chemicals (ASTM F925	i): No Change
Coefficient of Friction (ASTM D2047)	: > 0.95
Impact Insulation Class (IIC) (ASTM E	492): STC:> 54, IIC: > 57, ΔIIC: > 27
Critical Radiant Flux (ASTM E648):	Class II
Force Reduction (ASTM F2772):	< 50%

LIMITED WARRANTY

Full Commercial Warranty

Summary of Warranty

Products must be professionally installed to validate the warranty. Langhorn Flooring Concepts Inc. (LFCI) warrants Earthsaver Solid Series against wear for a period of 5 years in a commercial application. This warranty applies only to material that is properly installed and maintained, while being used as intended and recommended. If the defect is covered by this warranty and is reported to LFCI within the Warranty period, LFCI will supply new material of same or similar grade to repair or replace the defective material.

Wear

Defined as complete removal of wear layer, pattern and color due to wear from normal traffic and maintenance. If the wear occurs within 5 years from date of purchase, LFCI will provide replacement materials or repair, of only the effected area.

Manufacturing Defects

LFCI warrants Earthsaver Solid Series materials are free from manufacturing defects and will replace defective floor covering and reasonable installation costs for a period of up to one [1] year from date of purchase. LFCI will not pay labor costs to repair or replace materials that defects were apparent before or at the time of installation.

Other Limitations

- This warranty is non-transferable
- Manufacturing defect must be reported within 3 months from date of purchase.
- This Warranty covers only properly installed & maintained floors
- LFCI excluded and will not pay for any consequential or incidental expenses.
- LFCI reserves the right of final judgment and may refuse claims in certain instances.

*For a copy of the full warranty please ask for a warranty sheet

PACKING & DIMENSIONS

Sheet/Roll Width (± 2%):	4' wide x lengths up to 95'
	(Standard: 4' x 50')
Tile Size	24" x 24", 36" x 36", 48" x 48" Square or interlocking
Custom	Special sizes upon request, minimums apply
LEED-NC	MR CREDIT 4, IEQ CREDITS 4.1, 5

INITIAL CLEANING

Do not wash floor for at least 5 days after installation. An initial cleaning needs to be done to remove any dirt and grit from the job site and to prepare the floor prior to applying a sealer or finish. Failure to clean properly will cause finish bonding issues as well as the entrapment of dirt in the floor.

To avoid possible damage to the flooring, the following should never be used on the floor:

- Steel wool or abrasive brushes
- Abrasive or alkaline cleaners
- Solvents of any type

MAINTENANCE

5 years

A regular maintenance program is extremely important and will increase the life of the floor and finish. The frequency of cleaning will depend of the amount of traffic on the floor. For general cleaning, a neutral cleaner should be used.

- 1. Thoroughly sweep or vaccuum the floor to remove all loose dirt, dust and debris.
- 2. Apply a neutral cleaner to the floor with a mop (or automatic floor scrubber). Follow the manufacturer's instructions.
- 3. Use a wet vac or mop to remove cleaning solution.
- Rinse floor with clean, cold water. Remove all water with wet vac or mop. Allow rubber floor to dry thoroughly.

IMPORTANT

To prevent slip and fall accidents, ALWAYS use a "WET FLOOR" sign when wet rubber flooring has been cleaned and is open to floor traffic.

IMPORTANT NOTICE

Sample swatches have been cut from an overall design; decoration and shade may vary.

YOUR AUTHORIZED SALES REPRESENTATIVE:

